Facility Operations Update

Citizens Advisory Committee December 7, 2021





Operations & Park Update

- ☐ Few corporate events since last meeting
 - ☐ Strong interest for events in Spring 2022
- Increasing park attendance numbers
 - ☐ Good weather days routinely attracting 200 to park
- Wayfinding efforts continue
 - □ Placed order for new display cases to be located throughout the bus deck, to house new transit information maps developed collaboratively with Wayfinding Working Group







Holiday Events Update

- □ November 30th Holiday Lighting Ceremony well attended!
- Winterfest December 17-December 19
 - Activities for the entire family
 - ☐ Food & Beverage pop-ups
 - ☐ Entertainment/Movie Night





Update on Local Economic Conditions

Source: City & County of San Francisco, Office of the Controller, Office of Economic Analysis

Special Thanks to:
Asim Khan, Ph.D., Senior
Economist
Ted Egan, Ph.D., Chief
Economist





Weekly Office Attendance Across Selected Metros, Through November 10



Kastle Back to Work Barometer reflects unique authorized user entries in a market relative to its pre-COVID baseline, averaged weekly. The San Francisco Metro Area includes San Francisco, Alameda, Contra Costa, San Mateo, and Marin counties.

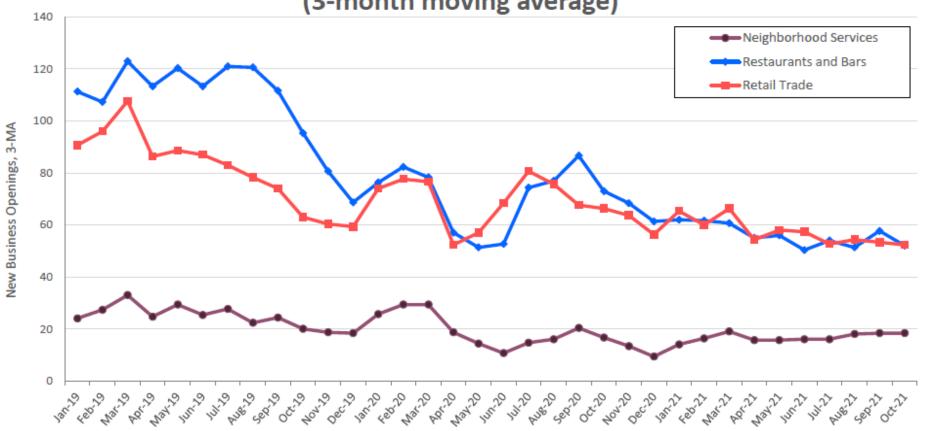
Source: Kastle Systems

%

Weekly Office Attendance Rate,



Monthly New Business Openings in San Francisco, Selected Industries: January 2019–October 2021 (3-month moving average)

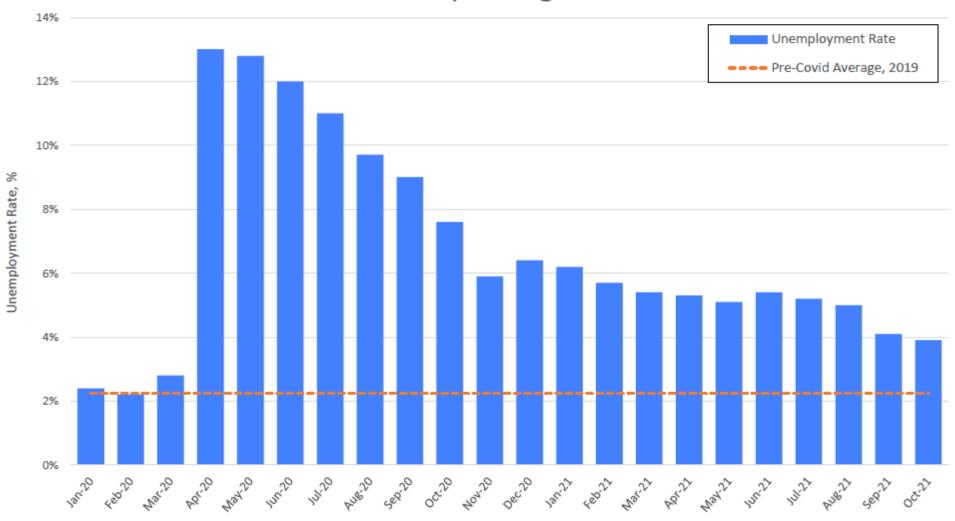


Source: Treasurer & Tax Collector, City and County of San Francisco

Note: "Restaurants and Bars" is equivalent to the NAICS Sector 722, "Food Services and Drinking Places". "Neighborhood Services" is equivalent to the NAICS sector 81, "Other Services (except Public Administration)", excluding non-profit organizations.



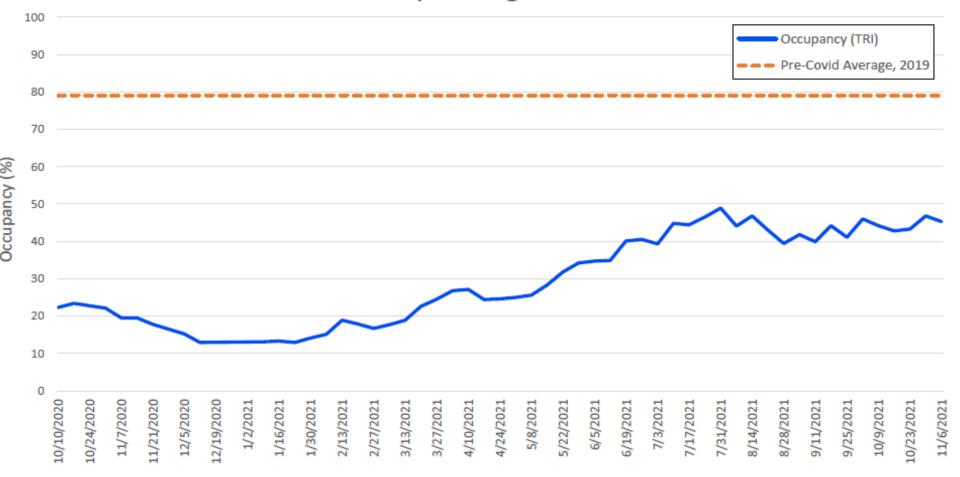
Unemployment Rate, San Francisco, Through October



Source: California Employment Development Department (EDD)



Hotel Occupancy, San Francisco, Through November 6

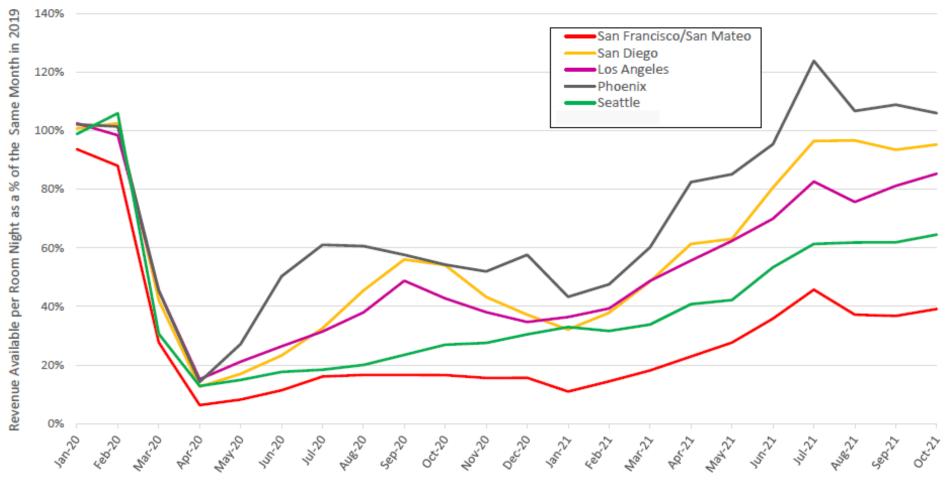


TRI (Total Room Inventory) takes in to account all the hotel rooms in the city, whether open or closed.

Source: STR



Monthly Hotel Revenue Available per Room Night, Selected Cities, Through October

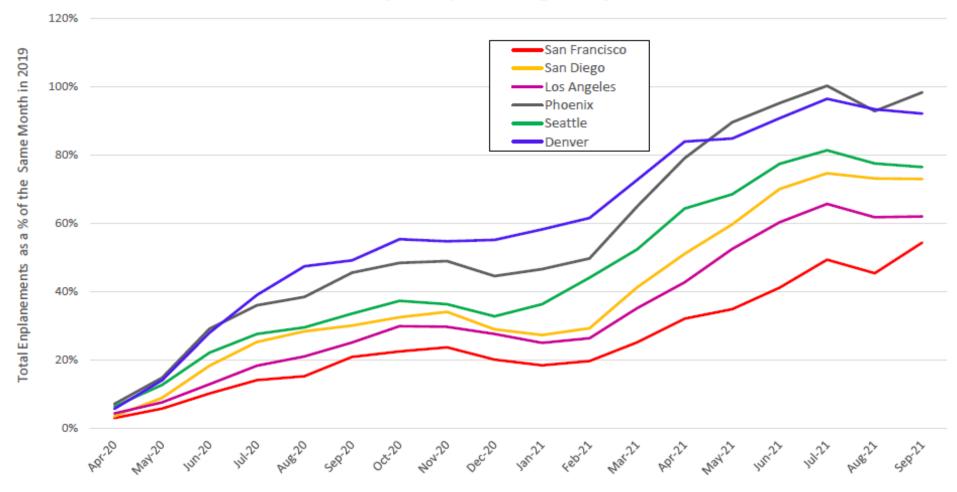


TRI (Total Room Inventory) takes in to account all the hotel rooms in the city, whether open or closed.

Source: STR



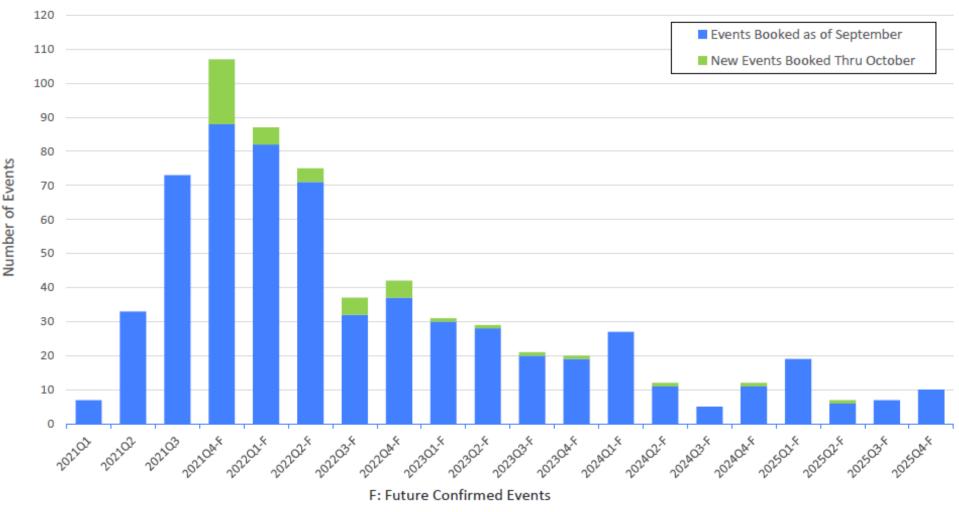
Total Enplanements (Domestic and International), Selected Airports, Through September



Source: SFO, SAN, LAX, PHX, SEA, DEN



Convention Bookings in the City, Through SF Travel

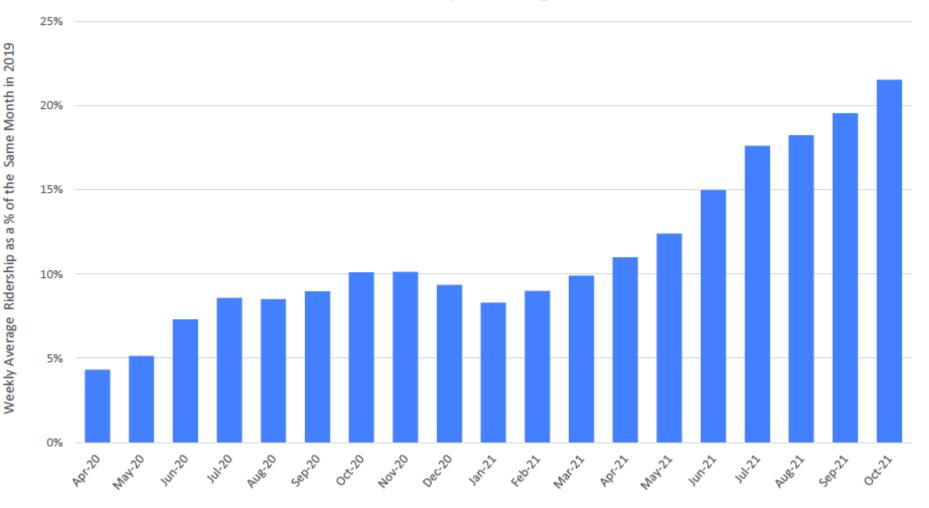


The numbers include both Moscone events and Self-Contained events that were booked through SF Travel.

Source: SF Travel



BART Exits at Embarcadero, Montgomery, Powell and Civic Center Stations, Through October



Source: BART



Retail Leasing Update





Status of Available Spaces

- **❖ Suite 232**
 - Marketing efforts continue
- ❖ Suites 103, 117, 118, 135 and 141
 - Prospect tours occurring
- ❖ Center is 92% leased
 - Less than 9,000 sf of available space



Tenant Improvements Update





Status of Construction Items

Kitchen Exhaust & Other Base Building Requirements

On course for completion by end of this calendar year, with control systems fully installed during Q1, 2022

On-going Tenant Improvements

- Venga Empanadas
- Per Diem
- Dim Baos
- Tycoon Kitchen
- ☐ Charley's Philly Steaks





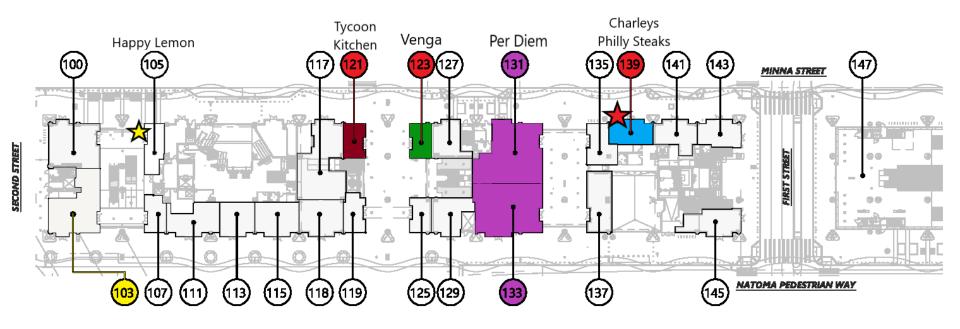
Remaining Tenant Space Key Dates

- Q1 2022 Likely Openings
- □ Venga Empanadas 691 sf
- ☐ Kaiser Permanente 3,996 sf
- ☐ Charley's Philly Steaks 971 sf
- ☐ Dim Baos 1,950 sf & 742 sf
- ☐ Tycoon Kitchen 687 sf
- Q2 2022 Likely Openings
- ☐ Acquolina 2,073 sf
- □ Per Diem 3,256 sf
- □ Poke House 1,075 sf



GROUND FLOOR WEEK OF 11/1/21 - 11/5/21

M.A. Steiner, Matrix, Expert Drywall NOVO, Russell H., DPW, McClure, Innovative Mech. HP Build, Russell H., West Coast Acoustical, Capitol Electric, RLH, RMI





Thank You



