Former Temporary Terminal & Community Outreach Regarding Interim Usage

August 18, 2020





Former Temporary Terminal – Present Situation

- □ Currently subject to terms and conditions of license agreement with City and County of San Francisco
- **□**Soon to be under contract for sale to OCII for future development
- □ Before development commences, could be opportunity for interim site usage



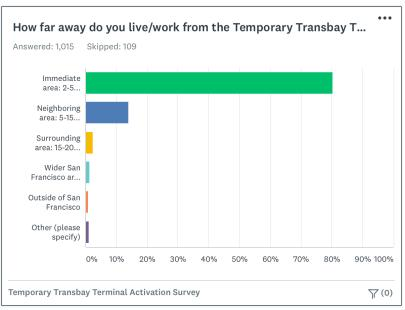


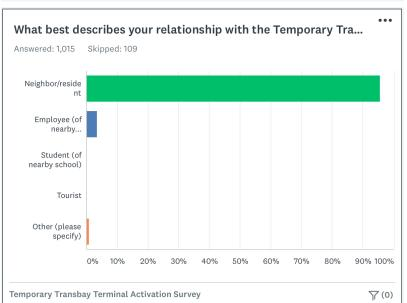
Former Temporary Terminal – Community Outreach

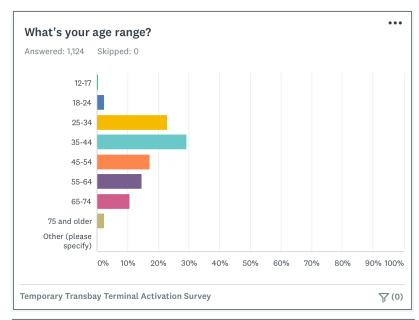
- □ East Cut Community Benefit District initiated online survey in mid-July
 - ☐ Some demographic questions
 - Measured general comfort in visiting site
 - ☐ Sought input on emergency shelter related uses
 - □ Sought input on particular interim and long-term activation options
- □ Over 1,100 responses, overwhelming majority identified as "neighbor/resident"

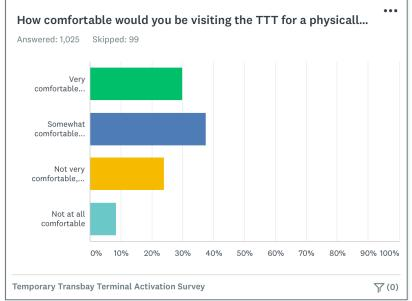


Survey Results as Submitted by East Cut CBD









Survey Results as Submitted by East Cut CBD

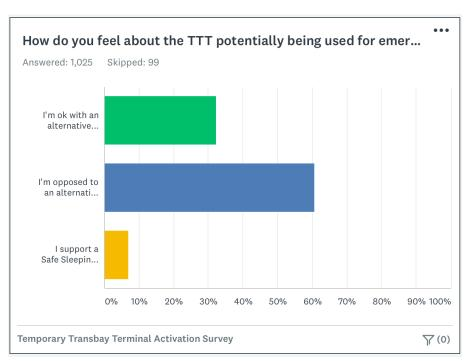
Below are a list of potential activations for the TTT during the COVID-19 emergency. Please rank them from 1 to 5, with 1 being most desired and 5 being least desired.

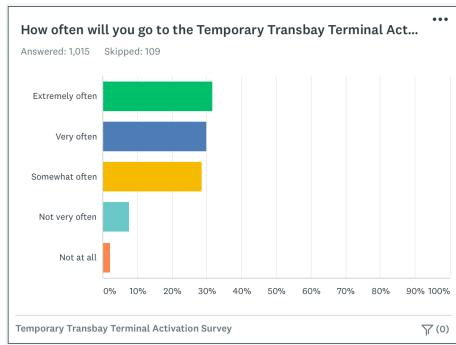
	•	1 *	2 •	3 ▼	4 •	5 ▼	TOTAL ▼
•	Outdoor food court with physically- distanced seating arrangements	43.80% 449	24.88% 255	15.32% 157	9.85% 101	6.15% 63	1,025
•	Farmer's market	20.98% 215	24.00% 246	21.85% 224	18.15% 186	15.02% 154	1,025
•	Outdoor retail market (East Cut and greater-SF businesses)	10.15% 104	25.07% 257	30.15% 309	21.17% 217	13.46% 138	1,025
•	Recreation zone (children's bicycling course, outdoor games, basketball court, etc.)	16.00% 164	14.05% 144	15.12% 155	23.90% 245	30.93% 317	1,025
•	Outdoor movie theater (drive-in or physically- distanced seating)	9.07% 93	12.00% 123	17.56% 180	26.93% 276	34.44% 353	1,025

What longer term installations would you like to see at the TTT? Please rank the list from 1-4, with 1 being most desired and 4 being least desired.

	▼ 1	▼ 2	* 3	▼ 4 ▼	TOTAL ▼
Outdoor restaurar and bar	44.2	27.41% 453 281	18.54% 190	9.85% 101	1,025
Commun garden space		95% 33.27% 349 341	24.78% 254	7.90% 81	1,025
▼ Art installati		27.51% 104 282	38.15% 391	24.20% 248	1,025
Dog play area	11.6	11.80% 11.80% 121	18.54% 190	58.05% 595	1,025

Survey Results as Submitted by East Cut CBD





Former Temporary Terminal – Next Steps

- □ Office of Economic & Workforce Development staff of City is mobilized to query business owners and operators for input, given initial survey results
- □ Jointly with East Cut CBD and OCII, develop draft solicitation for interim use, informed by current and future survey data



Questions?



