Retail Leasing Update

November 2018





Progress Report - Leasing

Deal (spaces) Pipeline

ACTUAL/TARGET

Stage	Q1 2018	Q2 2018	Q3 2018	Q4 2018	Q1 2019	Q2 2019	NOW
LOI	25/13	20/13	19/8	18/1			18/35
Negotiate		9/13	8/13	6/8	0/1		4/35
Sign			8/13	2/13	0/8	0/1	10/35

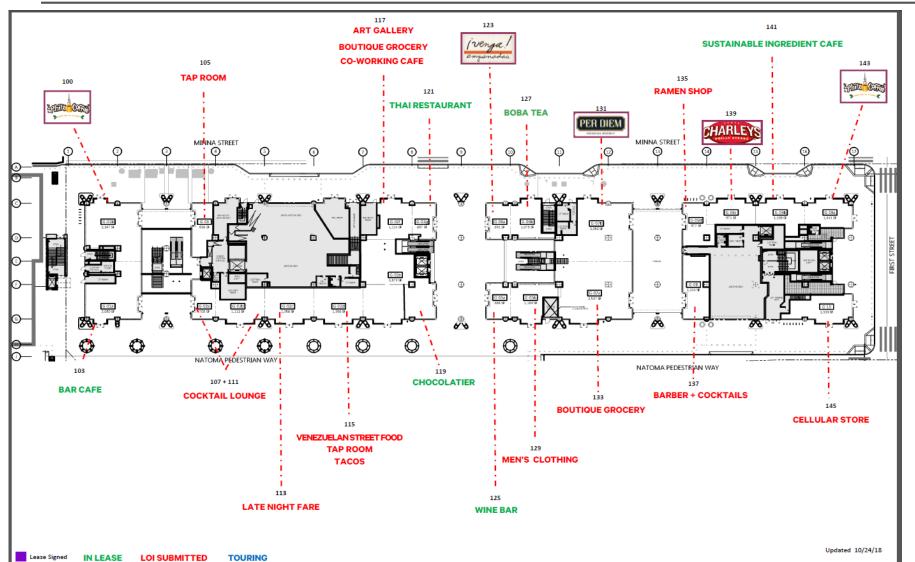
Quarterly actuals will fluctuate as deals are vetted.

Store (spaces) Opening Targets				
	Q2 2019	Q3 2019	Q4 2019	Q1 2020 Q2 2020
Ground Floor	7	9	8	
2nd Floor	6	2		1
Rooftop		2		
	13	13		
Total	Spaces	Spaces	8 Spaces	1 Space
% Open (35)	39%	74%	97%	100%

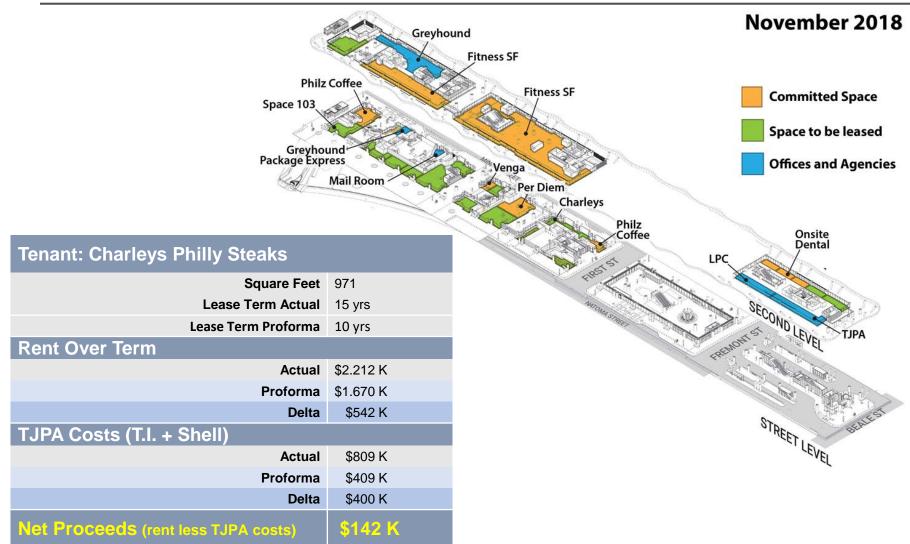


Assumes about 16 weeks of construction time on average.

Progress Report – Leasing



For Board Approval



To Date – Financial Summary

Executed Leases — Rent and TJPA Costs

Totals through October 2018		Rent Over Term		TJPA Costs (T.I. + Shell)		
	Actual	Proforma	Delta	Actual	Proforma	Delta
Total 6 Leases (9 spaces)	\$35.8 M	\$26.2 M		\$10.7 M	\$12.2 M	(\$1.5 M)

Charleys — Rent and TJPA Costs

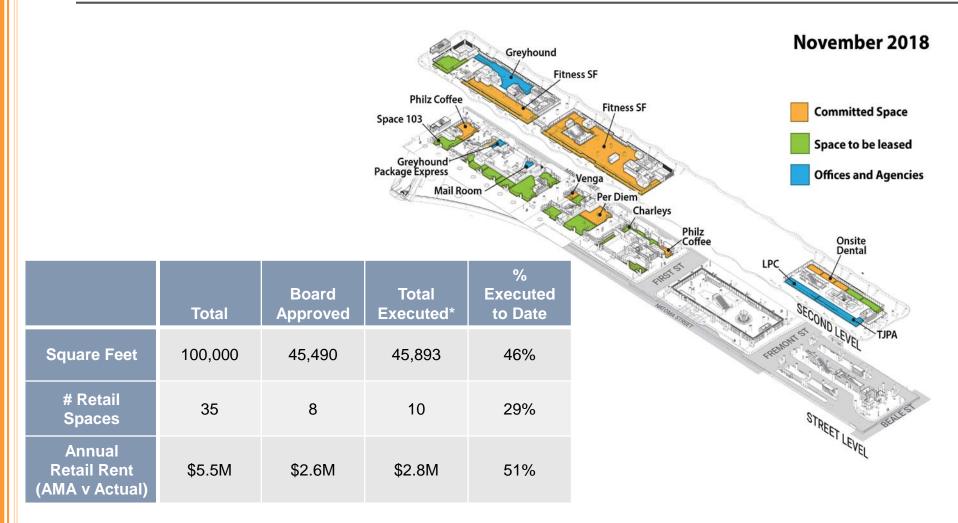
Tenant	Rent Over Term			TJPA Costs (T.I. + Shell)		
	Actual (15-yrs)	Proforma (10-yrs)	Delta	Actual	Proforma	Delta
Charleys	\$2.212 K	\$1.670 K	\$542 K	\$809 K	\$409 K	(\$400 K)

To Date — Rent and TJPA Costs

Totals through November 2018		Rent Over Term		TJPA Costs (T.I. + Shell)		
	Actual	Proforma	Delta	Actual	Proforma	Delta
Total 7 Leases (10 spaces)	\$38.0 M	\$27.9 M	\$10.1 M	\$11.5 M	\$12.6 M	(\$1.1 M)



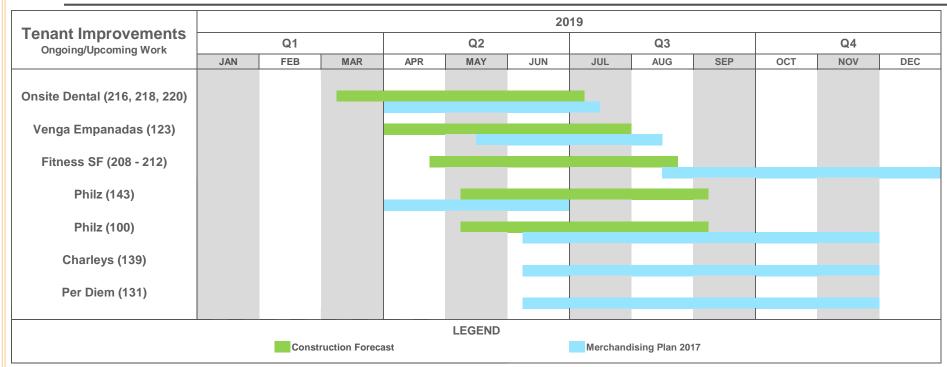
To Date – Lease Up Summary






*Includes Executive Director approved and executed

Tenant Improvements







Questions?



201 Mission Street, Suite 2100 San Francisco, CA 94105 • 415.597.4620 • www.tjpa.org