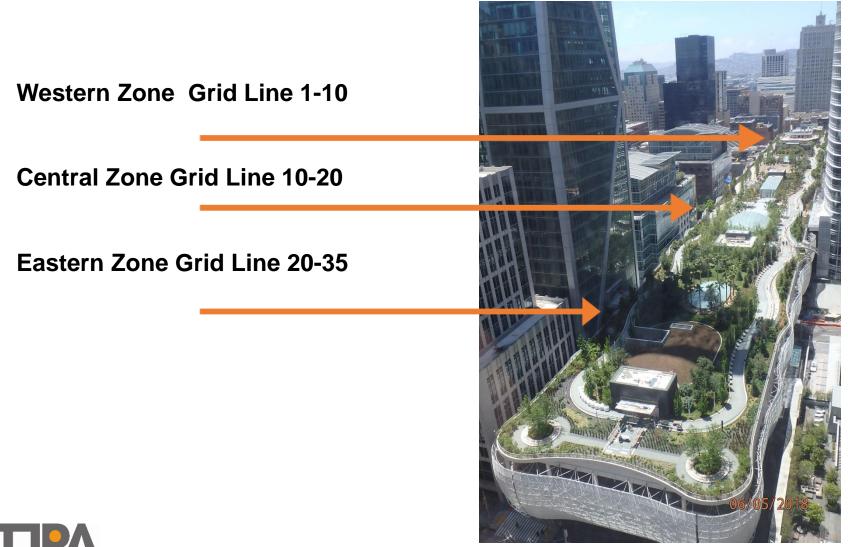


Construction Update

June 2018

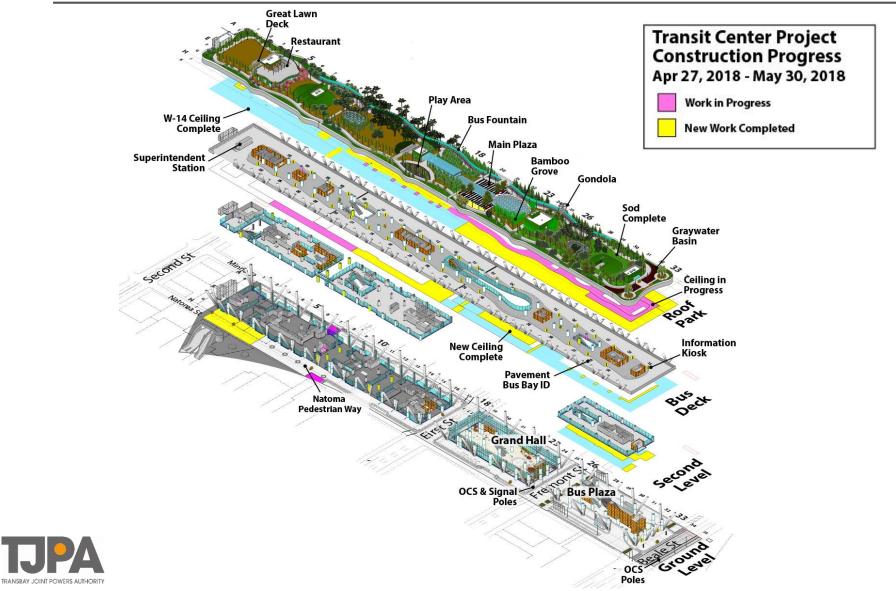


Project Overview

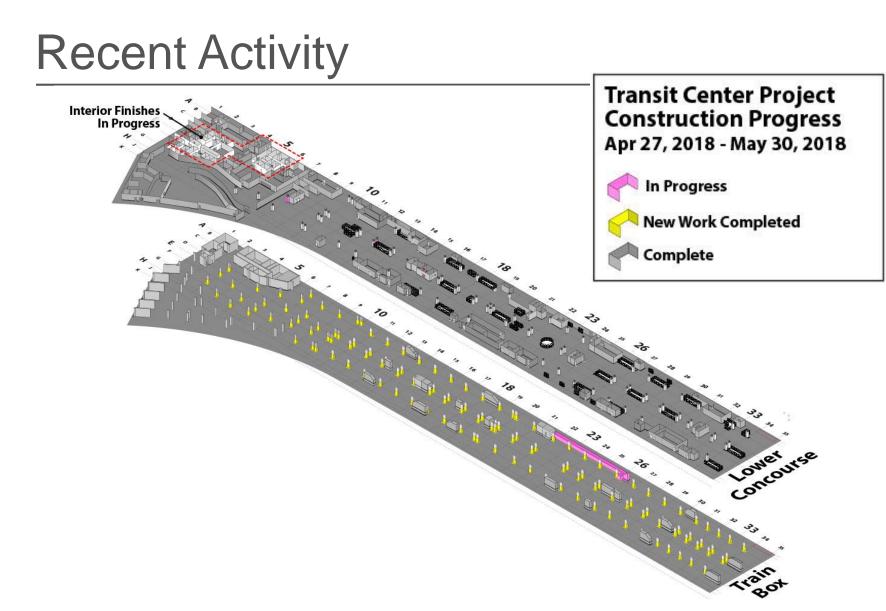




Recent Activity



3





Construction Activity

Transit Center – West End (GL1-20)	Transit Center – East End (GL20-35)
-Roof Amphitheatre nearing completion.	-Rooftop landscaping nearing completion.
-Rooftop landscaping plantings nearing	-Gondola assembly and landings nearing
completion.	completion.
-Rooftop escalator and elevator landings concrete	-Rooftop hardscaping around the Oculus and
placement, connect to pathways.	Glass Floor nearing completion.
-Bus Deck Drive aisle ceiling panels well	-Bus Deck, Grand Hall and Bus Plaza overhead
underway, near completion. -Bus Deck Passenger Island ceiling framing and	Mechanical and Electrical in progress, nearing
fans in progress.	completion. -Bus Deck column covers in progress.
-Bus Deck AC Transit Superintendent Booth	-Bus Deck Passenger Island ceiling framing,
installation complete.	panels and fans in progress.
-Elevators and Escalators final assembly and	-Bus Deck, Grand Hall and MUNI Bus Plaza Metal
finishes underway.	wall panels near completion.
-Ground Level sidewalks and roadway	-Elevators and Escalators final assembly and
construction continues Minna and Natoma.	finishes underway.
- Priority Equipment Rooms and Turnover Rooms	-MUNI Bus Plaza drive aisle and pedestrian
have Punchlist work in progress.	islands construction nearing completion.
-Electrical conduits and power cable distribution	-Electrical conduits and power cable distribution
continues.	continues.
-Main Distribution (MDF) and Intermediate	-Main Distribution (MDF) and Intermediate
Distribution Frame (IDF) Rooms underway.	Distribution Frame (IDF) Rooms underway.
-Equipment rooms buildout in progress.	-Equipment rooms buildout in progress.



Actual vs. RenderingFirst & MissionBus Deck











Actual vs. Rendering Beale Street





Actual vs. Rendering Grand Hall





Actual vs. Rendering Grand Hall Escalator & Light Column












Actual vs. Rendering Grand Hall Glass / Terrazzo Floor & Display Board






Roof Park Play Structure





Grand Hall Information Kiosks






Roof Park Sod





Grand Hall Display Board





Tenant Improvement Construction planning

Transit Center Mail Room #1380- Ground level in review process.

LPC working with Turner SPD In build-out phase:

- Greyhound Passenger Service Room #3228 – Bus Deck level.
- Greyhound Package Area Room #1221- Ground level.
- Greyhound [Amtrak] Passenger Waiting Area Room #02220 – Level 2. (including framing and topping slab).




LPC working with Architect to produce Construction Documents: Office Space - TJPA & LPC Offices -Level 2.

In Design Build Phase:

- TJPA= Subs are released for MEP design drawings.
- Fire Protection / Fire Alarm design has been submitted to SFFD for Permit in process.
- LPC design complete. Bidding by subcontractors in process.
- Punchlist coordination between Turner SPD/Webcor-Obayashi/ Architects on-going.

Bus Storage Facility

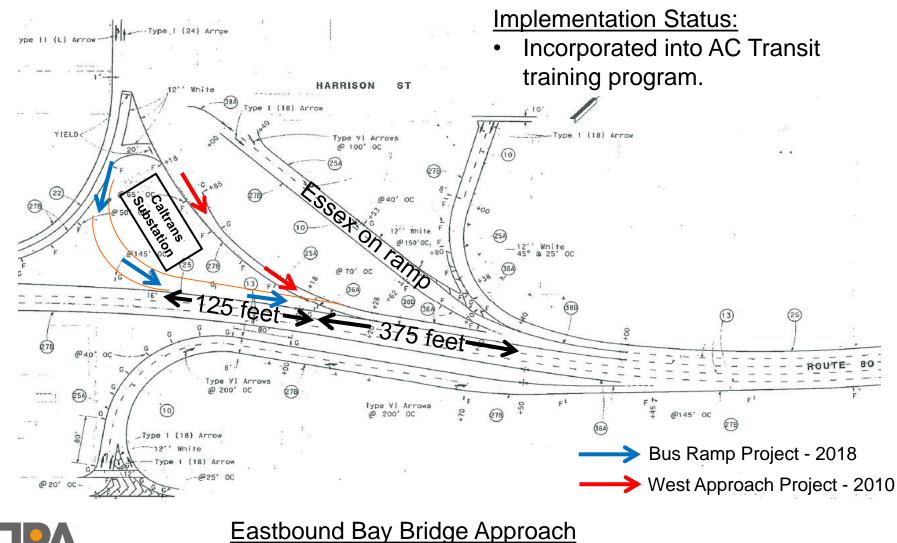


Current Work Activities

- Approach slab complete.
- Sound wall work complete.
- Concrete pavement 90% complete.
- Bus testing started.
- Storage Building under construction.
- Modular Building install started.



Bus On-Ramp Merge





Safety and Labor Statistics

Recordable & Lost Time Incidents:

WOJV Recordable Incidents this period May 2018:		WOJV Lost Time Incidents this period April 2018:	0
Total Recordable Incidents –Year 2018	2	Total Lost Time Incidents - Year 2018	0

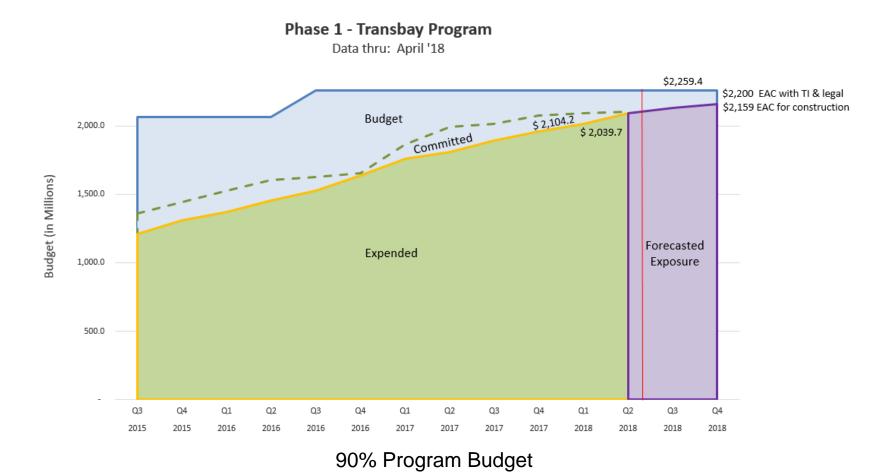
WOJV Average Annual Recordable Incident Rate 2011 Through 2016	2.99	WOJV Average Annual Lost Time Incident Rate 2011 Through 2016:	0.33
Nat'l/ State Annual Average Recordable Incident Rate- Public Works 2011 Through 2016:	2.90	Nat'l/ State Annual Average Lost Time Incident Rate 2011 Through 2016:	1.36

Craft Hours:

Total Transit Center Craft Hours 2011 - YTD 2018 :		Total Transit Center Craft Hours YTD 2018 :	
5,193,860	163,998	709,350	



Budget



105% Contract Time



Contingency Cost

Contingency Tracking (\$millions)

	Construction Contingency	CM/GC Contingency	Program Reserve	Total Contingency & Reserve
Baseline Budget Amounts	\$61.8	\$32.5	\$117.0	\$211.3
Contingency Usage Through Apr 2018	(\$50.6)	(\$14.8)	(\$28.7)	(\$94.1)
Remaining Baseline Budget Amounts (at Apr 2018)	\$11.2	\$17.7	\$88.3	\$117.2
Total Draws/Adds Mayr 2018	(\$3.1)	(\$0.7)	(\$0.0)	(\$3.8)
Remaining Balances	\$8.1	\$17.0	\$88.3*	\$113.4

Uses of Contingency this period

Additional costs for temporary facilities, civil scope transfer from TG12.1 to TG07.6, electrical changes to accommodate converged IP network needs, bus fountain shoe blast criteria revisions and fountain piping seismic support, Muni plaza changes, MEP no fly zones, First, Fremont, and Mission Streets traction power; and flashing beacon and barrier work, buried concrete conflict at Bus Storage area.

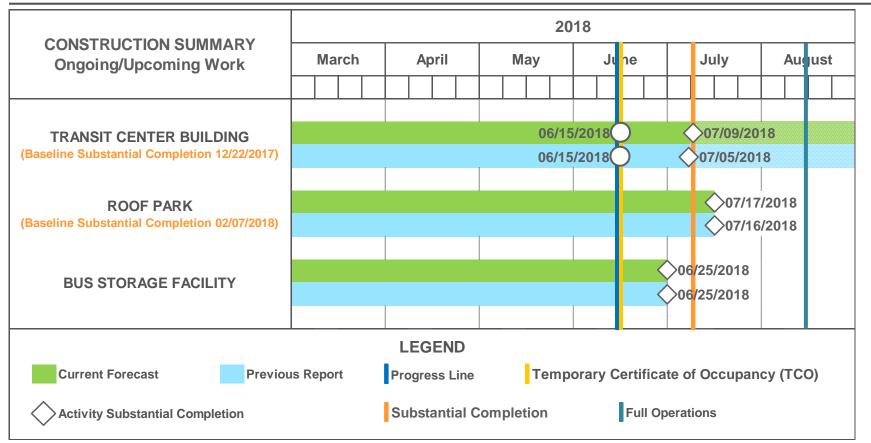
Forecasted Contingency Use

CM/GC: \$0.2M Construction: \$1.5M Program Reserve: \$5.0M for 301 Mission legal services



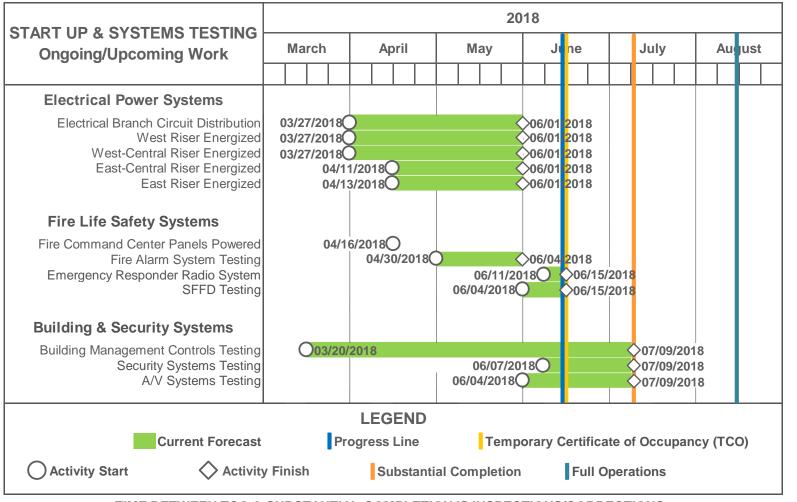
*Note: Program Reserve balance of \$88.3 million assumed to include contingencies earmarked for tenant improvements and legal costs related to 301 Mission St.

Schedule





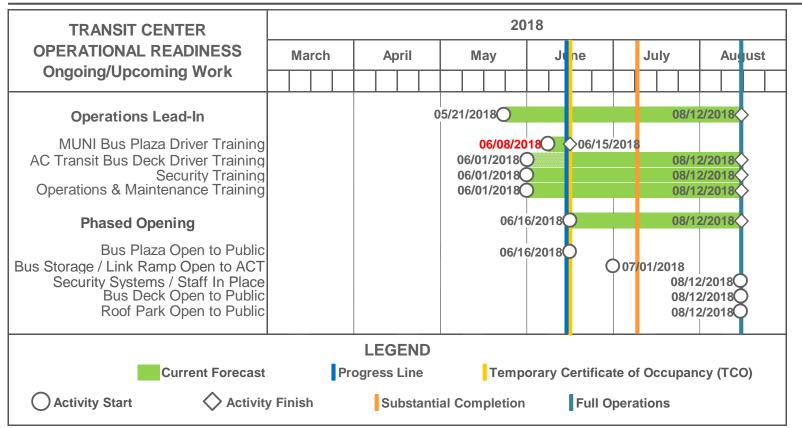
Schedule



TIME BETWEEN TCO & SUBSTANTIAL COMPLETION IS INSPECTIONS/CORRECTIONS.



Schedule



TIME BETWEEN TCO & SUBSTANTIAL COMPLETION IS INSPECTIONS/CORRECTIONS.



Schedule Risk

Notable Remaining Risk Elements

- Building Systems Start-up and Commissioning Issues.
- Fire and Life Safety Systems Functional Performance Issues.
- Security Component and Software Functional Issues.
- Delivery, Installation & Commissioning of E2 Pylons.



Schedule Risk

WOJV Electrical & Systems Schedule Refresh Update:

- Applicable Trades working 10 Hr. shifts 6 days/week + Sunday where needed.
- Status of Temporary Certificate of Occupancy (TCO).
- Power Energization.
- Fire Management System.
- Network installation.
- Start up Activities.
- Tenant & Operational Space transfers.





Questions?



201 Mission Street, Suite 2100 San Francisco, CA 94105 • 415.597.4620 • www.tjpa.org