
Construction Update

September 2017






Project Overview

Western Zone Grid Line 1-10

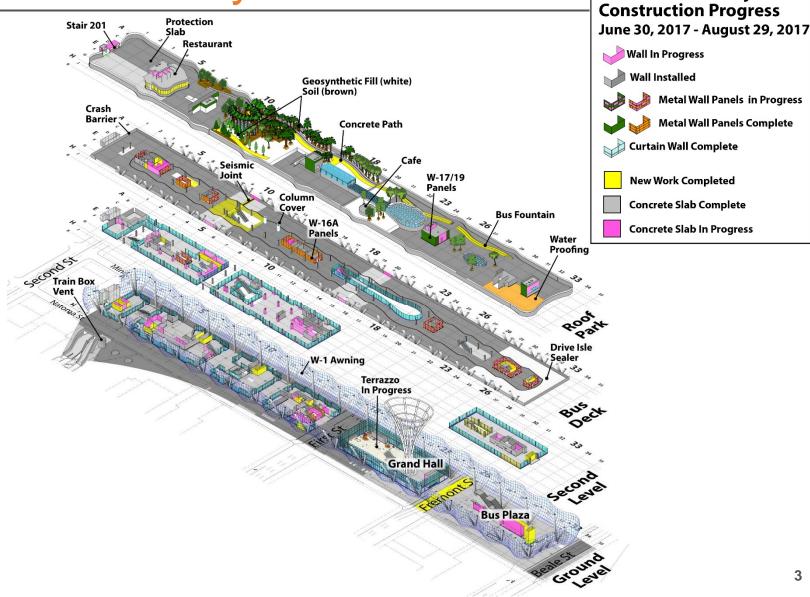
Central Zone Grid Line 10-20

Eastern Zone Grid Line 20-35





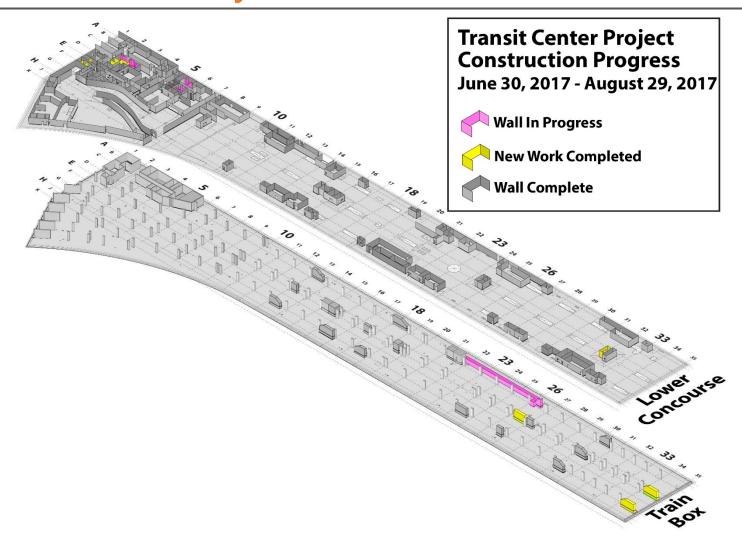
Recent Activity





Transit Center Project

Recent Activity





Construction Activity


	an and a mana affin a mana a annual ata
-Rooftop landscaping and pathway construction underwayBus Deck ceiling framing is completeBus Deck column covers in progressGypsum board and wall painting and Metal wall panels underwayElevator and Escalator construction and enclosures install underwayMain Distribution Frame (MDF) Room and Intermediate Distribution Frame (IDF) Rooms are underwayElectric Switchgear and Transformers -Bus Deck Column Covers in progressComplete Complete -	op waterproofing now complete. op landscaping and fountain started. eck drive aisle coating is underway. eck ceiling framing is underway. Column "Oculus" coatings is now eted. Scaffold is removed. Int Floor install start at Grand Hall. It is constall started at Grand Hall. It is and Escalator construction and lures install underway. Electric, Switchgear and former tested by SFPUC and now over to Electrical. In ment rooms buildout in progress. It is, Tanks and equipment being ind.



Rooftop Park - Landscaping



Rooftop Bus Jet Fountain trough and pathway is now under construction in the eastern zone. First soil mix is now placed with palm trees planted.






Rooftop Elevator penthouse Metal Wall Panels and Glass Canopy






Bus Deck Level – Bus Drive Aisle






Bus Deck Level - Ceiling Framing






Ground Level – Bollards





Ground Level – W1 Awning space frame






Grand Hall – Terrazzo design by artist Julie Chang












Grand Hall – Light Column LED lights








MUNI Bus Plaza – Waterproofing protection






Fremont Street temporary bridge removal

- -Fremont Street Bridge in-service almost 5 years 2012-2017.
- -Nights and weekend work required due to SFMTA traffic requirements.
- --Public Outreach to our neighbors performed well in advance.
- -Bridge removal work coordinated with both Salesforce Tower and 181 Fremont Projects.
- Bridge demolition and road restoration successfully completed in two weekend. (July 28-31 and August 11-14)





Bus Ramp and Cable Stay Bridge



Bus Ramp Project Punchlist and Electrical Testing underway





Bus Storage Facility

Site Work:

- Excavation/grading in progress.
- Underground Utilities ongoing.
- Bus Storage ramp Falsework underway.
- Second Street full closure for Falsework over-head scheduled the weekend of September 23-24.

Challenges

Concrete supply has been a challenge and may impact the project schedule.







Safety and Labor Statistics

Recordable & Lost Time Incidents:

Recordable Incidents this period July & August 2017:		Lost Time Incidents this period July & August 2017:	1
Total Recordable Incidents -Year 2017:	7	Total Lost Time Incidents - Year 2017:	3

WOJV Average Annual Recordable Incident Rate 2011 Through 2015	3.04	WOJV Average Annual Lost Time Incident Rate 2011 Through 2015:	0.38
Nat'l/ State Annual Average Recordable Incident Rate 2011 Through 2015:	2.76	Nat'l/ State Annual Average Lost Time Incident Rate 2011 Through 2015:	1.36

Craft Hours:

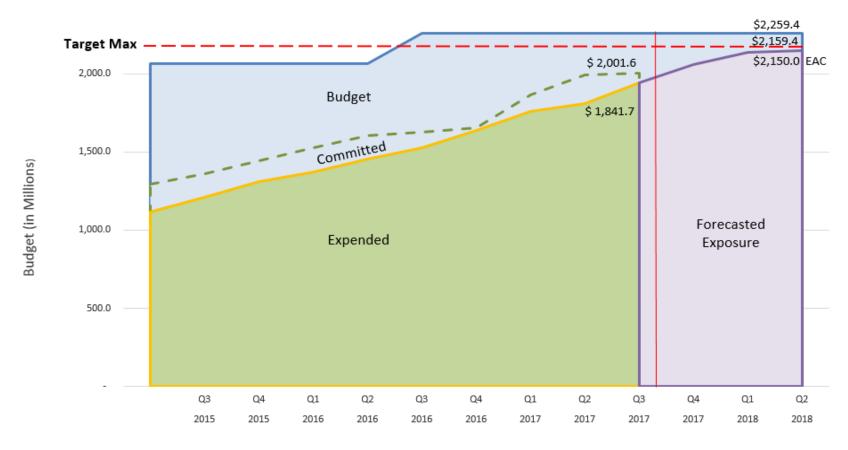
Total Transit Center Craft Hours 2011 - YTD 2017 :		Total Transit Center Craft Hours YTD 2017 :
3,913,708	133,043	1,067,793



Budget

Phase 1 Transbay Transit Center Program

Data thru: July 17





82% Program Budget 94% Contract Time

Contingency Cost

Contingency Tracking (\$millions)

	Construction Contingency	CM/GC Contingency	Program Reserve	Total Contingency & Reserve
Baseline Budget Amounts	\$61.8	\$32.5	\$116.9	\$211.3
Contingency Usage Through July 2017	(\$24.6)	(\$3.4)	\$4.8	(\$23.2)
Remaining Baseline Budget Amounts (July 2017)	\$37.2	\$29.1	\$121.7	\$188.0
Total Draws/Adds August 2017	(\$3.6)	(\$0.2)	\$0.0	(\$3.8)
Remaining Balances	\$33.6	\$28.9	\$121.7	\$184.2

Uses of Contingency this period

Glass Curtain Walls – Modifications for Blast-Uplift Criteria and Exterior Glass Door Hardware MEP – ASI 138 Plumbing revisions

Forecasted Contingency Use

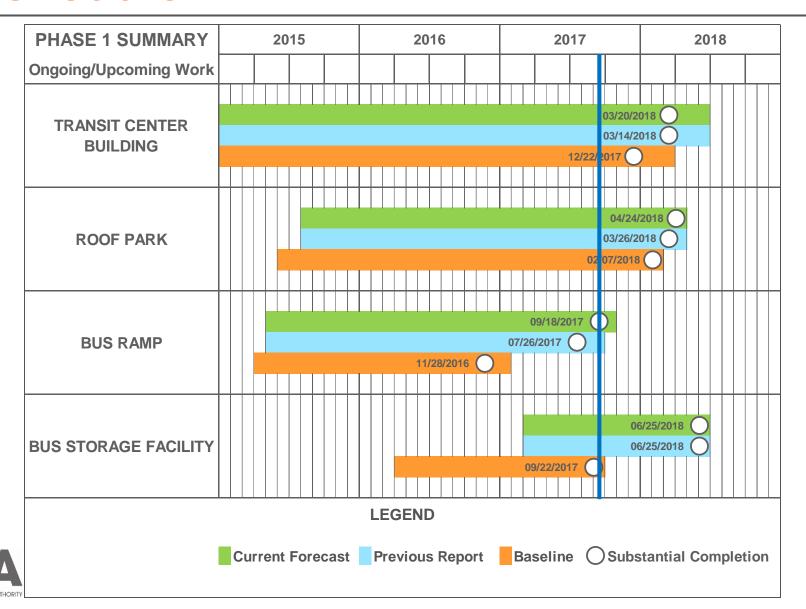
CM/GC: \$0.1

Construction: \$1.9

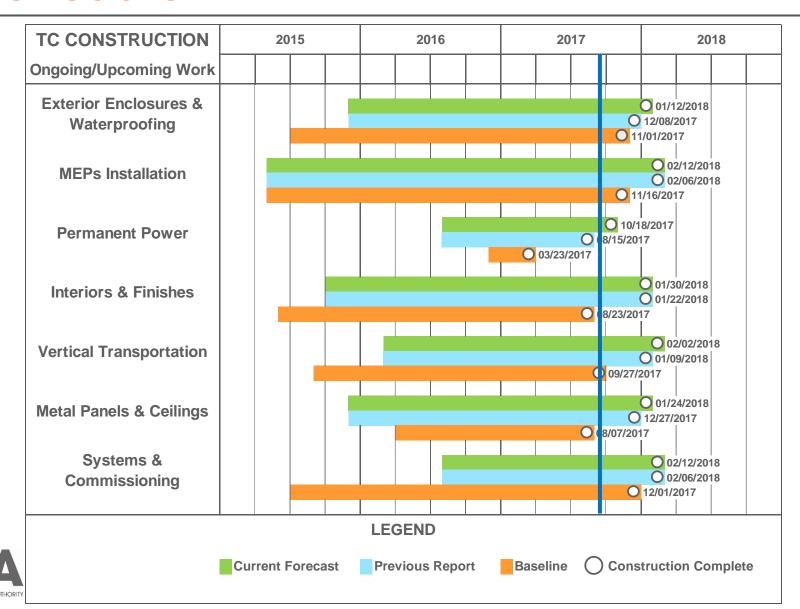
Program Reserve: (\$1.2)



Schedule



Schedule



Risks

Schedule

Schedule remains about 12 weeks beyond contractual Substantial Completion.

Challenged Activities include:

- 1. Electrical Subcontract Production Rates in both Normal Voltage and Low Voltage Distribution.
- 2. Fabrication and Installation of Column Covers.
- 3. Criticality of Muni Bus Plaza Operations prior to 2018.



Risks

Schedule

WOJV Mitigation Strategy Update:

- Supplemental Personnel and Subcontractors particularly with Electrical, Framing and Finish personnel Scope Shift.
- 2. Resequencing Streetscape / Sidewalk work to support timely activation of Muni Bus Plaza and Retail Tenant Improvements.
- 3. Site Work and Building Exterior to normalize the neighborhood.
- Greyhound and Amtrak areas ready for Tenant Improvement (TI) handoff.
- 5. Grand Hall and Bus Deck systems testing and final inspection.
- Building Temporary Certificate of Occupancy (TCO) including Bus Deck and Grand Hall.
- Rooftop park ready for TCO.




Risks

Inefficiency & Time Impact Claims

- Closeout of Bus Ramp, Concrete & Steel Packages impaired by Time Impact Claims.
- Anticipate Time Impact Claims from WOJV associated with Electrical Scope of Work Schedule impacts.
- 3. Immediate focus on Project Advancement:
 - Maintain December Bus Plaza Initial Operations
 - Maintain March Start of Full Operations
 - Avoid impact to advancing Tenant Improvement
 - Minimize Neighborhood Impact
- 4. Received WOJV "Equitable Adjustment" Change Order Request for Extended Staffing.
- 5. Current exposure accounted for in EAC to extent known and estimated.





Questions?

